





Review

Bird Deterrent Solutions for Crop Protection: Approaches, Challenges, and Opportunities

Eduardo B. Micaelo ¹, Leonardo G. P. S. Lourenço ¹, Pedro D. Gaspar ^{2,3}, João M. L. P. Caldeira ^{1,4}
and Vasco N. G. J. Soares ^{1,4,*}

- ¹ Instituto Politécnico de Castelo Branco, Av. Pedro Álvares Cabral, n° 12, 6000-084 Castelo Branco, Portugal
² Department of Electromechanical Engineering, University of Beira Interior, Rua Marquês d'Ávila e Bolama, 6201-001 Covilhã, Portugal
³ Centre for Mechanical and Aerospace Science and Technologies (C-MAST), Rua Marquês d'Ávila e Bolama, 6201-001 Covilhã, Portugal
⁴ Instituto de Telecomunicações, Rua Marquês d'Ávila e Bolama, 6201-001 Covilhã, Portugal
* Correspondence: vascogsoares@ipcb.pt

Abstract: Weeds, pathogens, and animal pests are among the pests that pose a threat to the productivity of crops meant for human consumption. Bird-caused crop losses pose a serious and costly challenge for farmers. This work presents a survey on bird deterrent solutions for crop protection. It first introduces the related concepts. Then, it provides an extensive review and categorization of existing methods, techniques, and related studies. Further, their strengths and limitations are discussed. Based on this review, current gaps are identified, and strategies for future research are proposed.

Keywords: birds; deterrents; agriculture; crops; survey



Citation: Micaelo, E.B.; Lourenço, L.G.P.S.; Gaspar, P.D.; Caldeira, J.M.L.P.; Soares, V.N.G.J. Bird Deterrent Solutions for Crop Protection: Approaches, Challenges, and Opportunities. *Agriculture* **2023**, *13*, 774. <https://doi.org/10.3390/agriculture13040774>

Academic Editor: Pedro A. Casquero

Received: 7 February 2023

Revised: 16 March 2023

Accepted: 22 March 2023

Published: 27 March 2023



Copyright: © 2023 by the authors. Licensee MDPI, Basel, Switzerland. This article is an open access article distributed under the terms and conditions of the Creative Commons Attribution (CC BY) license (<https://creativecommons.org/licenses/by/4.0/>).

1. Introduction

Pests, especially weeds, pathogens, and animal pests, pose a threat to the productivity of human-consumable crops. Bird-caused losses to fruit crops pose significant and expensive problems for farmers. Estimates on potential and actual losses caused by different bird species were discussed in a study carried out in Sweden between 2000 and 2015 [1]. During those years, there were 2194 complaints of crop damage, corresponding to a total loss of approximately 34,500 tons of various crops. The bird species that caused the most damage were, in order of the percentage of total losses from highest to lowest, the common crane (*Grus grus*) (33.7%), the barnacle goose (*Branta leucopsis*) (33.5%), the greylag goose (*Anser anser*) (26.6%), the bean goose (*Anser fabalis fabalis*) (2.6%), and the whooper swan (*Cygnus cygnus*) (2.2%). The remaining 1.4% of the total losses were caused by other birds.

Another study [2] aimed at finding out which bird species were directly related to crop damage. Visual damage was collected on 60 randomly selected plants: 12 at each cardinal point and 12 inland in New York State. It was focused on four different crops from 81 field locations: sweet cherry—23; blueberry—12; apple—24; and vine—22. Damages were estimated at 2.3% for apple fields, 3.6% for grapes, 22% for blueberries, and 26.8% for sweet cherries. In addition, surveys were also conducted on farmers with those crops via the Internet, mail, and telephone in New York, Michigan, Washington, Oregon, and California. New York farmers alone pointed out that, all together, they lose about \$6.6 million per year and that 65.6% of them are taking measures to scare the birds away. Half of the farmers confirmed that birds are the biggest factor in crop loss.

A study conducted in Poland [3] concluded that, in the years 1974 and 1980, 22% and 16%, respectively, of cherry crops were destroyed by sturnids (*Sturnidae*). The same study also conducted another survey in four districts of Poland aimed at all crops. In Gdansk,

471 surveys were filled out, of which 27% stated with certainty that their fields were damaged by rooks (*Corvus frugilegus*), and 59% had suspicions that the damage that appeared on their crops was also caused by rooks. In Warsaw, 51% of 378 questionnaire respondents were certain that they had damage caused by rooks. In Kielec, 56% of 351 questionnaire respondents reported damage, and, in Wrocław, 58% of 276 questionnaire respondents also confirmed damage caused by rooks. In that same survey, overall bird damage was also collected for four crops: wheat, oats, corn, and barley. In the four districts, corn losses ranged from 22% to 32%, wheat losses from 10% to 13%, barley losses from 3 to 18%, and oat losses from 8 to 15%.

These results highlight the importance of applying bird deterrent techniques to minimize crop loss due to bird damage. These techniques can be classified into six major groups. Visual techniques activate a trigger in the bird through a visual stimulus. Auditory techniques activate a trigger in the bird through an auditory stimulus. Chemical methods use chemical agents to cause discomfort or to kill the birds. Exclusion methods consist of simply creating a physical barrier so that the birds cannot get to a certain area. Habitat modification is when the farmer changes the factors that birds like about that environment so that it is pleasant for them to look elsewhere. Removal methods consist of forcibly removing birds from a certain environment, either by trapping or killing them.

Although many deterrent techniques based on these concepts have been tested with success, there is a lack of a systemic approach to bird management. This work aims to study and discuss challenges and opportunities for improvements in the methods and techniques that have been used as bird deterrents for crop protection. It is organized as follows: Sections 2–8 describe the different methods and techniques used as bird deterrent solutions. Section 9 highlights the gaps and identifies trends for future research in the area. Finally, Section 10 presents the conclusions.

2. Visual Deterrents

Visual deterrents present a visual stimulus to the birds that can trigger fear or curiosity. The dangerous feeling can be triggered by a real or simulated predator. In the case of real predators, this can lead to birds' deaths. By contrast, there can be the use of something birds are not familiar with, such as scarecrows, dyes, lights, reflecting tape, optical gel, kites, balloons, or others. Some of these visual repellents can incorporate audio deterrents as well.

2.1. Scarecrows

Scarecrows, shown in Figure 1a, are the oldest bird deterrent approach [4,5]. Most scarecrows are human-like effigies usually made from inexpensive materials like grain sacks or old clothes filled with straw. The more realistic the facial and body shape, the more effective scarecrows are likely to be. They can be more detectable if they are painted in bright colors [6]. Commercially made scarecrows are also available to purchase, such as the Scarey Man mannequin [7,8]. It is a 5/6 inflatable scarecrow operated via a 12 V battery with an autonomy of 14 days, which inflates intermittently for 25 s every 18 min. It can be equipped with an LED light to illuminate the interior of the scarecrow and a speaker to emit sounds. This can be operated separately from the pump used to inflate it.

By imitating the form of a predator—human or other bird—the scarecrows cause the bird to awaken the instinct to fly to escape from a predator. The more real the scarecrow is visually, aurally, and in actions (i.e., movement), the more effective it will be.

Scarecrow-type devices are considered ineffective when used alone or effective only when used for a short period of time, because birds can get used to visual stimuli [9–14]. In [5,15,16], it was concluded that the effectiveness is improved if they are relocated every 2 to 3 days. Scarecrows that move and are used in conjunction with other devices are much more effective than those that stand still and are used alone. In [17], a mannequin was used to scare oriental turtledoves (*Streptopelia orientalis*). It proved to be more effective than tests performed with homemade scarecrows or kites. More recently, some scarecrows

with pop-up systems have begun to appear. Nomsen [18] reported that a human-shaped mannequin activated with a dual propane cannon system was quite successful at scaring off blackbirds (*Turdus merula*) within four to six acres in a sunflower field. Ducks and geese were also found to be more easily frightened than blackbirds by this system. Naggiar [19] concluded that some bird scarecrows are completely ineffective, whether static or mobile, in an experiment done on waders (*Charadriiformes*). After only two hours, the birds were already habituated.




Figure 1. Visual deterrents: (a) scarecrows; (b) reflecting tape; (c) hawk balloons; (d) aircraft; (e) RC aircraft; (f) lights.

2.2. Reflectors and Reflecting Tape

Reflective tape, shown in Figure 1b, is a rubber band composed of three layers: one side is a sheet of silver metal, and the other side is colored with a synthetic resin [20]. This tape emits flashes of light when the light hits it and produces some sounds when the wind hits it. Because of the noise and reflection, this type of tape is often found in agricultural implementations.

This device does not directly arouse any instinct in birds. Initially, they will avoid staying in the space where the tapes are applied due to their instinct to avoid unfamiliar things. They also show some startling at the reflected lights and noises produced. Because there is no strong biological connection, it is highly likely that they will quickly get used to the presence of reflective tape.

There have been several studies regarding the use of reflective tape at airports and on plantations. More recent studies focus on reflective tapes rather than just bright, eye-catching objects. Reflective tapes produce noise when they snap in the wind, and it is believed that this auditory stimulus makes reflective tapes more effective than other reflectors. Bruggers [20] used reflective tape (0.025 mm thick and 11 mm wide) to deter birds from crops, sunflowers, and sorghum crop fields. The tape was successful at scaring birds away when suspended above ripening crops in parallel lines and when crop entrances were protected as well. The strong winds may also have helped to improve the effectiveness of the device by making more noise. Dolbeer [21] used reflective tapes to repel blackbirds from crops by tying the tapes to a rope three, five, and seven meters apart that was attached to poles three meters apart, with the tapes at a height of 0.5 to 1 m at the lowest point

between the poles. The three-meter spacing proved to be more effective at scaring away the birds than the five- and seven-meter spacings. However, this technique is not valid for all bird species and was no longer effective when the reflective side was not seen (due to coiling).

Summers and Hillman [22] tested a 20 mm thick red fluorescent tape to scare geese off winter wheat fields in the United Kingdom. Half of a 20.2-hectare field was used as a control, while the other half was fitted with reflective tape. Another control field with an area of 7.5 hectares was equipped with a gas cannon and two scarecrows in the field. The lines were tied at 40 to 60 m between the rows of wheat. It was concluded from this study that the tapes were more effective at scaring away geese and that the field with the reflective tape lost only 1% of its production to the birds, compared to the 6% lost to the control fields. It was also concluded that the geese grazed two meters away from the application area.

2.3. Hawk Kites and Balloons

Kites and balloons, shown in Figure 1c, are the mobile versions of predator models. These devices are tied to the ground or poles, so they do not run away from the site. They are supposed to arouse the bird's instinct of fear, because they are flying in an area that is supposed to be controlled by a hawk. As it is not a real threat, the birds will eventually get used to the presence of these devices [23].

2.4. Dead Bird Models

Dead bird models can be a replica, or an actual dead bird set in the ground to make it seem like the bird has fallen and died there. Bird bodies have been used as repellents in both agricultural [24] and airport situations [15,25,26].

Gull replicas are used in an intensive gull control program that occurs annually at a large gull colony at Toronto's Leslie Street Spit [27–30]. The gull replicas consisted of a plastic bottle with two gull wings tied on it. They are tossed in the air to simulate injured seagulls. This technique, used along with falconry and pyrotechnics, successfully prevented seagulls from nesting in large parts of that area. Some airports kill seagulls and then fling them into the air when using pyrotechnics. Dead bird models will deter some birds, but their effectiveness is limited to the habituation period.

2.5. Aircraft

Both planes and helicopters, shown in Figure 1d, have been used to chase and scare away birds on farms. But this method is not recommended at all, due to compromising the safety of the aircraft crew. Hence, there is the need to scare birds away from airports [23].

2.6. Radio-Controlled Aircraft or Unmanned Aerial Vehicle

Drones, or Unmanned Aerial Vehicles (UAVs), shown in Figure 1e, can be used to threaten and scare birds. The aircraft can be painted in predator-like colors or have the shape of a hawk.

Radio-controlled (RC) aircraft may scare birds off both farms and airports [15,31–33]. However, RC aircraft require a skilled operator [6], and, for this reason, it has not been widely implemented at airports [34].

One experiment with a hawk-shaped aircraft proved to be remarkably effective at scaring away starlings (*Sturnidae*) and plovers (*Charadriinae*) at the Vancouver International Airport, as well as ducks (*Anas platyrhynchos*) and geese (*Anser anser*) on Western Island, Vancouver, B.C. [32,35]. Some birds demonstrated escape techniques from the aircraft as if it was a real hawk. However, this aircraft has proven to be difficult to fly and, therefore, requires a specifically trained operator. A more conventionally shaped aircraft can be painted in the colors of a predator [31].

Another approach is to use UAVs as bird repellent. Due to their versatility, UAVs can be beneficial in solving this problem without requiring a human pilot. However, due to

their low battery capacity, which equals low flight duration, it is necessary to evolve path planning optimization, as described in [36].

2.7. Lights

Flashing, rotating lights, and spotlights, shown in Figure 1f, can be used to scare birds away [37]. The reason why lights scare birds away is not truly clear. It is thought that it is because birds have not yet learned them. Thus, they are a novelty that causes them anxiety, and they prefer to fly away. At night, it is believed that lights dazzle and disorientate the birds. Lights are also used to warn birds of dangers, such as those implemented in aircraft.

Spotlights have been used to scare ducks away from landing and grazing in grain fields. Some nocturnal migrants have been found to take evasive maneuvers when spotlights were pointed at them [25]. There is a catch, however, in that overcast or foggy nights can attract birds.

Most of the information about how effective flashing lights are in addressing bird-related hazards comes from airport and aircraft applications. More recent studies show mixed results regarding their success. Lawrence [38] reviewed various pieces of evidence and concluded that flashing lights scare away birds.

The study [38] showed that, during the day, aircraft landing with the landing lights on suffered fewer bird strikes than with the lights off. The simultaneous use of flashing anti-collision lights brought the numbers down further. These lights have more effect on lapwings (*Vanellinae*) than on gulls (*Larinae*). However, Zur [39] found no difference in DC-9 aircraft with landing lights on versus those with them off.

Briot [40] observed the reactions in crows (*Corvus Corax*), magpies (*Pica*), and jays (*Cyanocitta cristata*) that were on the ground when two aircrafts passed at low altitudes. One had no lights, while the other had 100,000 white lights flashing at a frequency of 4 Hz. The distance between the aircraft and the birds was observed. It was concluded that there was not a significant difference between the altitude at which the aircraft passed and whether it had the lights on or not. A small difference was noticed when increasing the frequency at which the lights flashed. The procedure of the experiment eventually was not the most appropriate, as it is believed that the birds were frightened more by the approaching aircraft than by the lights themselves.

A study was conducted to test the effectiveness of lights on laughing gulls (*Leucophaeus atricilla*) and American kestrels (*Falco sparverius*) [41]. It was observed that lights flashing at 50 Hz caused the birds' heart rates to increase more than those at 5, 9, or 15 Hz. However, in the tests during longer periods of time, the average heart rate was higher at lower frequencies than at higher frequencies. Laty [42] suggests that the frequency of lights should not exceed 100 Hz. Studies have been carried out with frequencies of 8–12 Hz in gulls (*Larinae*), sturnids (*Sturnidae*), and pigeons (*Columba livia*) [43,44]. Belton [43] and Solman [44] recorded that gulls took, on average, 30–45 min longer to land on the site where they were to eat with a 2 Hz magenta flashing light than the untreated site. No improvement was recorded when the light frequency was above 60 Hz.

Tests carried out on laughing gulls (*Leucophaeus atricilla*) and American kestrels (*Falco sparverius*) by Green et al. [45] concluded that the birds' heart rates did increase, and they did become attentive to the light, but it did not necessarily mean that it frightened them away, as they did not show that behavior, at least when using only the lights without any other method of deterring the birds. If this equipment is used in conjunction with another preferably containing movement, it may awaken the avoidance effect in the birds. They also recommended the use of several types of colors and frequencies in lights.

The use of flashing lights at an oil spill had a 50–60% success rate at scaring birds away [15,46]. Some tests have shown positive results in scaring away waterfowl (*Anseriformes*), waders (*Charadriiformes*), sparrows (*Passer*), gulls (*Larinae*), and other species [15]. Other tests have been ineffective against waterfowl (*Anseriformes*) [13], gulls (*Larinae*), black-birds (*Turdus merula*), and starlings (*Sturnidae*) [15].

2.8. Summary

A summary of the studies that have considered visual deterrents is provided in Table 1.

Table 1. Summary of the studies using visual deterrents.

Author	Year	Bird Species	Area	Deterrent Technique	Success Rate	Negative Aspects	Conclusions
[6]	1990	Phalacrocoracidae	Aquaculture	Scarecrows/Sirens	Effective	N/A	The more realistic the facial and body shape, the more effective scarecrows are likely to be. They can be more detectable if they are painted in bright colors.
[7,8]	1995, 1997	N/A	N/A	Scarecrows/Lights/Sound	N/A	N/A	N/A
[9–14]	1976, 1979, 1983, 1985, 1980, 1982	N/A	N/A	Scarecrows	Ineffective	Birds get used to it easily.	Short time application, needs to be used with other techniques.
[5,15,16]	1990, 1983, 1987	N/A	N/A	Scarecrows	Ineffective	Birds get used to it easily.	Relocate every 2–3 days.
[17]	1997	Streptopelia orientalis	Flight Cage	Scarecrows	Effective	N/A	Better than stuffed crows or kites.
[18]	1989	Turdus merula, Anas platyrhynchos, Anser anser	4–6 acres sunflower fields	Scarecrows/Propane cannon	Effective	N/A	Ducks and geese spook more easily than blackbirds.
[19]	1974	Charadriiformes	Fishponds	Scarecrows	Ineffective	N/A	Birds get used to it after two hours.
[20]	1986	N/A	Various crops	Reflective Tape	Effective	May interfere with walking on the terrain.	Tape 0.025 mm thick and 11 mm wide. High winds may increase efficiency.
[21]	1986	Turdus merula	Crops	Reflective Tape	Effective	May interfere with walking on the terrain. If the tape gets twisted, it can be less effective.	Tape 3 m apart from each other at 0.5 to 1 m from the ground.
[22]	1990	Anser anser	20.2 hectares of winter wheat	Reflective Tape	Effective	May interfere with walking on the terrain if the tape gets twisted; it can be less effective.	20 mm thick red fluorescent tape. The lines were tied at 40 to 60 m between rows of wheat.
[23]	1998	N/A	Vineyards	Hawk Kites and Balloons	Ineffective	Birds get used to it easily.	Short-term utilization.
[24]	1983	N/A	Agricultural	Dead Bird Models	N/A	N/A	N/A
[15,25,26]	1983, 1976, 1980	N/A	Airports	Dead Bird Models	N/A	N/A	N/A
[27–30]	1985, 1986, 1987, 1990	Larus delawarensis	City	Dead Bird Models/Pyrotechnics/Falconry	Effective	N/A	The use of this method is recommended, but the positive results are partly due to the use of pyrotechnic material.
[23]	1984	N/A	Agriculture	Aircraft	N/A	Dangerous to the tripulants.	Not recommended
[15,31,33]	1983, 1967, 1990	N/A	Farms/Airports	RC Aircraft	N/A	N/A	N/A
[32,35]	1975, 1981	Sturnidae, Charadriinae, Anser anser, Anas platyrhynchos	Airport, City	RC Aircraft	Very effective	Requires a highly skilled operator.	Birds may habituate slowly to a model aircraft that actively hazes them, especially if it has a falcon shape.
[37]	1987	Sturnidae	Roost	Lights/Predator Model	Effective	N/A	N/A
[25]	1976	Anas platyrhynchos	Grain Fields	Searchlights	Effective	May attract birds if it is nighttime or if the weather is cloudy or foggy.	It is recommended in certain weather conditions.
[38]	1975	Vanellinae, Larinae	Airport	Lights	Effective	N/A	N/A
[39]	1982	N/A	Airport	Lights	Ineffective	N/A	Whether the plane had its lights on or not, the results were the same.
[40]	1986	Corvus Corax, Pica, Cyanocitta cristata	Airport	Lights	Ineffective	N/A	Birds were more frightened by the plane than by the lights.

Table 1. Cont.

Author	Year	Bird Species	Area	Deterrent Technique	Success Rate	Negative Aspects	Conclusions
[41]	1992	Falco sparverius, Leucophaeus atricilla	N/A	Lights	May be effective	N/A	Lights that flash faster increase the birds' heart rate more in the short term, but lights that flash more slowly manage to keep the average heart rate higher.
[42]	1976	N/A	N/A	Lights	N/A	N/A	Frequencies should not exceed 100 Hz.
[43,44]	1976, 1976	Larinae, Sturnidae, Columba livia	N/A	Lights	Effective	No repellent effect was observed when the strobe light flashed at higher frequencies to 60 Hz.	Gulls delayed approaching a feeding point by 30 to 45 min.
[45]	1993	Falco sparverius, Leucophaeus atricilla	Laboratory	Lights	Ineffective	N/A	Birds did become attentive to the lights, but it did not necessarily mean that it frightened them away.
[15,46]	1983, 1977	Anseriformes, Charadriiformes, Passer, Larinae, Turdus merula, Sturnidae	Oil Spill	Lights	Limited effectiveness	Ineffective to gulls (Larinae), blackbirds (Turdus merula), and starlings (Sturnidae).	50–60% success rate.
[13]	1980	Anseriformes	Oil Spill	Lights	Ineffective	N/A	N/A

3. Auditory Deterrents

These are methods that use auditory techniques to deter birds. Most auditory deterrents also have a visual component.

3.1. Shotguns and Rifles

Weapons such as shotguns, shown in Figure 2a, when fired with real ammunition, produce a loud noise that can scatter the birds. Moreover, the shot fired can also hit the bird and kill it at fisheries operations [47–50], in agricultural fields [18], and at airports [15,34]. Even though birds can be driven away, they get used to the sound of the shots. So, it works only temporarily, and there are records of birds that returned to the site shortly after being dispersed by such noises [51,52].




Figure 2. Auditory deterrents: (a) shotgun ammunition; (b) pyrotechnics; (c) gas cannon; (d) AV-alarm; (e) predator sounds, high sounds, ultrasound, and infrasound.

3.2. Pyrotechnics

Pyrotechnics, shown in Figure 2b, consist of the use of rockets or small explosives, which emit very loud sounds and flashes of light. The resulting shockwave itself also contributes to dispersing the birds.

The similarity in sound to shotguns makes birds that are regularly hunted to have an aversion to these sounds, which contributes to their dispersal. A rope firecracker is a method that uses small explosives attached to a rope. This rope is set on fire at one end, thus varying the explosion time between devices. It is considered an unsafe method.

Pyrotechnics only have the intended effect temporarily, because the birds will get used to the noise [23].

Flares

Flares are alternatives to fireworks, which can be fired from an adapted gun or placed at a specific point and ignited. When used, they emit a kind of flame and smoke that may deter birds [25]. It is not as effective as shooting ammunition or using pyrotechnics, since it does not produce much noise.

Pistols

Pistols can be used just like shotguns or rifles. They are alternatives with less range for smaller areas. In addition to ballistic ammunition, they can also fire flares, as described above, and ammunition that produces a kind of crackle and/or a loud whistle [53–55]. Pistols are a widely used alternative, because they are easier to use than pyrotechnics, safer than real shotgun ammunition, and have lower associated costs.

As with most auditory deterrents, if they are not changed frequently, birds get used to the noise they produce and they lose the intended effect.

This method is used in places such as airports, and, in the long term, it has an effect in the presence of birds. Aguilera [56] registered some results where the presence of birds decreased by about 88%, but only for a week.

Mortars

The mortars are launched from the ground. While the launched device is in the air, it produces a hissing sound until it explodes [25]. While conventional pyrotechnics such as firecrackers are only useful at night, mortars are also useful during the day. Moreover, the noise they produce is much louder than fireworks.

The disadvantage is that it requires a qualified person to be able to handle these devices. It is also an unsafe option, since it is based on explosive devices.

3.3. Gas Cannons

Gas cannons, shown in Figure 2c, are devices that produce a kind of explosion by igniting a gas, usually propane or acetylene. This sound is intended to resemble a gunshot [57,58]. These cannons work through timers or by remote control [54,55]. To increase effectiveness, some have variable time intervals and automatically rotate.

These cannons only show positive results if they are moved after a few uses so as not to create habituation in the birds. It is also possible to improve the results with this method by combining it with other dispersal methods [59–61].

As with other auditory methods, this approach only works in the short term, because the birds get used to the sound. It is also necessary to position the cannons in strategic locations so that the leaves on the trees and other types of obstacles do not affect the sound and its effectiveness. Cannons cannot be used in certain places, because they present a high risk of fire.

3.4. AV-Alarm

The AV-alarm, shown in Figure 2d, is a device that produces sounds in the range of 1500 to 5000 Hz. These devices are controlled by timers and can be powered by photovoltaic panels or batteries.

The sound emitted by the AV-alarm is synthetic. Thus, there is no biological basis that links the sounds to the instinct to flee. It is believed that the positive results are due to the loud sounds emitted and because birds have never heard them. The AV-alarm has been used mostly in agricultural fields to scare birds away from crops.

The AV-alarm is successful at scaring birds away from small crops [15,25]. It has also been shown to be effective in reducing the damage to grapes caused by European starlings (*Sturnus vulgaris*), cape sparrows (*Passer melanurus*), and masked weavers (*Ploceus velatus*) [62].

The AV-alarm has demonstrated its ability to scare birds away, but is thought to work best in conjunction with other techniques. For example, this device could scare away starlings (*Sturnidae*) from blueberries crops, but, in conjunction with shotguns or propane cannons, it worked better [63]. Potvin et al. [64] found that combining an AV-alarm with gas cannons provided better results at scaring landbirds (*Telluraves*) off cornfields in Quebec than when used separately.

There are also negative results from the AV-alarm [65]. It was reported that the device is not as effective as distress calls in repelling birds. Bomford and O'Brien [66] and Devenport [67] also noted that birds become accustomed to these sounds. Thompson et al. [68] concluded that the heart rate of starlings had an insignificant change when exposed to the sounds of the AV-alarm, when compared to the heart rate when listening to distress and alarm calls. Crummett [69,70] also conducted a study to find out how effective the AV-Alarm would be in dispersing birds that were used to the water environment from watery terrain. However, it didn't provide enough data to allow an assertive conclusion about its effectiveness.

3.5. Predator Sounds

Predator sounds, shown in Figure 2e, can be recorded, and played back to disperse birds, as they will associate them with predators, and the natural reaction will be to fly away. These sounds could be from humans or predator birds [71,72].

However, the sounds may have the opposite intended effect, because, instead of flying away, some birds can try to attack the predator to protect their young, thereby attracting even more birds.

3.6. High-Intensity Sounds

High-intensity sounds, shown in Figure 2e, can result in discomfort to the bird. It aims to cause nervousness and startle the birds, thereby causing them to disperse.

Some of these sounds can be made with air raid sirens. In [73], these sirens were tested, and very positive results in clearing an area were observed. However, this effect only lasted for a few days.

3.7. Ultrasounds

Ultrasounds, shown in Figure 2e, are above the range of sounds that human beings can hear (i.e., from 20 Hz to 20,000 Hz). Some birds can pick up sounds above 20,000 Hz, although they do not communicate at such high frequencies. Nevertheless, no reaction has been shown from birds to this sound frequency [74]. Beuter and Weiss [74] found evidence that gulls (*Larinae*) can hear this sound frequency. It has been observed that the number of birds present in the areas where this method has been used only decreased by 5% or less [75].

3.8. Infrasonics

Some recent studies claim that infrasonics, shown in Figure 2e, may disperse birds. Just as with ultrasounds, the birds would have to be able to pick up these sounds and associate them with danger [76]. Although there are no concrete results about this method yet, it is believed that, as with all other auditory deterrents, they create habituation in birds after a brief period.

3.9. Summary

A summary of the studies that have considered auditory deterrents is provided in Table 2.

Table 2. Summary of the studies using auditory deterrents.

Author	Year	Bird Species	Area	Deterrent Technique	Success Rate	Negative Aspects	Conclusions
[47–50]	1939, 1968, 1986, 1989	N/A	Fisheries operations	Shotguns and Rifles	Ineffective	Sometimes the birds die.	N/A
[18]	1989	N/A	Agricultural fields	Shotguns and Rifles	Ineffective	Sometimes the birds die.	N/A
[15,34]	1983, 1988	N/A	Airports	Shotguns and Rifles	Ineffective	Sometimes the birds die.	N/A
[51,52]	1988, 1991	Phalacrocoracidae, Ardeidae	Fish farms	Shotguns and Rifles	Ineffective	Sometimes the birds die.	Killing some birds only had temporary effects.
[23]	1998	N/A	Airport	Pyrotechnics	Effective	Birds get used to it easily.	Only used in an initial approach.
[25]	1976	N/A	N/A	Flares	May be effective	Fire hazard	In conjunction with other techniques, it can help to disperse the birds in a certain direction.
[53–55]	1980, 1981, 1986	N/A	Landfill sites	Pistols	Effective	N/A	Small area and short-term usage.
[56]	1991	Branta canadensis	Urban parks	Screamer shells	Very Effective	N/A	Long-term effects, the concentration of geese in the area was reduced by 88%.
[25]	1976	N/A	N/A	Mortars	May be effective	Highly skilled operator. Safety hazard; there have been several accidents related to the use of mortars.	If they produce a loud bang, they are more effective at daytime and in a larger area than other pyrotechnic devices.
[57,58]	1974, 1990	N/A	N/A	Gas cannon	N/A	N/A	The noise of the explosion resembles or is louder than that of a 12-gauge shotgun.
[54,55]	1981, 1986	N/A	Areas up to 4 ha	Gas cannon	Effective	N/A	Proven to be effective deterrents for areas up to 4 ha in the cases of nongame species.
[59–61]	1984, 1990, 1990	Laridae	Landfill	Gas cannon and others	Effective	N/A	Gas cannons, in combination with other dispersal methods such as pyrotechnics, have been found to reduce numbers of gulls.
[15,25]	1983, 1976	N/A	Various Crops	Av-alarm	Effective	N/A	AV-alarms appear to have been used successfully to reduce numbers of small birds.
[62]	1985	Sturnus vulgaris, Passer melanurus, Ploceus velatus	Grape culture	Av-alarm	Effective	N/A	Can be effective in reducing the damage to grapes.
[63]	1970	Sturnidae	Blueberry crops	Av-alarm and others	Effective	N/A	It worked better in conjunction with shotguns or propane cannons.
[64]	1978	Telluraves	Cornfields	Av-alarm and gas cannon	Effective	N/A	Better results were obtained by combining both methods.
[65]	1983	N/A	N/A	Av-alarm	Ineffective	N/A	AV-alarm was not as effective as distress calls in repelling birds.
[66,67]	1990, 1990	N/A	N/A	Av-alarm	Ineffective	Birds accustom to this sound.	Birds accustom to this sound.
[68]	1979	Sturnidae	N/A	Av-alarm	Ineffective	N/A	Starlings only increased slightly the heart rate when they were exposed to AV-alarm.
[69,70]	1973, No date	Aequornithes	Aquatic terrain	Av-alarm	May be effective	N/A	Insufficient details to assess changes in bird numbers.
[71,72]	1973, 1968	Laridae	Airport	Predator Sounds	Effective	N/A	The playback of a Peregrine Falcon call was effective at dispersing gulls.
[73]	1957	Anas platyrhynchos	Ponds	High-intensity Sounds	Effective	Can cause hearing damage and other human health effects.	Some birds vacate the pond after two or three days.
[74]	1986	Laridae	N/A	Ultrasounds	Ineffective	N/A	Found no evidence that gulls either heard or reacted to ultrasounds.
[75]	1992	N/A	N/A	Ultrasounds	Ineffective	N/A	Bird population did not decrease in more than 5%.
[76]	1996	N/A	N/A	Infrasounds	Ineffective	N/A	Birds do not associate these sounds with danger.

4. Chemical Deterrents

Chemical aversion techniques have been used in a variety of contexts, from residential areas [77,78] and cities, to agriculture and airports [79–81]. Birds do not tend to get used to these types of techniques.

4.1. Tactile Repellents

Tactile-type repellents, shown in Figure 3a, are sticky substances that are used to prevent birds from staying in certain places, such as corners of buildings, antennas, statues in cities, lights, and signs at airports. They can be found in various forms of application, such as tubes, spray cans, or caulking guns. Natural plant-based substances have also been tested [82].




Figure 3. Chemical deterrents: (a) spikes adhesive; (b) Avitrol; (c) ReJeX-iT.

This type of technique does not trap birds but scares them away by the sticky feeling they get on their feet. However, it is not clear why birds avoid these substances [23]. When plant-based substances were used, agitation and hyperactivity were detected in the birds [23]. It is suspected that this comes from a reaction between the plant compounds and the skin on the feet.

No studies have been found that prove the effectiveness of these repellents. Clark [82] reported that starlings (*Sturnidae*) became agitated and hyperactive after having their feet in contact with a substance using a 5% concentration of oil extracted from cumin, rosemary, and thyme. The result of this experiment suggests that it is possible to use non-lethal, plant-based chemical methods.

There are also mechanical methods that prevent birds from landing in certain places by using sharp objects such as barbed wire or nails. Some commercial versions are available such as “Nixalite” [23].

4.2. Behavioural Repellents

Disorienting substances such as Avitrol [23], shown in Figure 3b, and Methiocarb [23] are poisons that, in non-lethal doses, can cause disorientation and erratic behavior. These poisons are added to bait, and, usually, only a small portion of it is treated so that only a small number of birds in a flock are affected.

The goal is to cause a chain effect whereby when one of the birds becomes startled and flees, the whole flock follows it [15,83,84]. The warning signal can be given to the other birds 15 min before the poison starts to be digested, and the effects can last up to 30 min after digestion. If the dose is too high, it can lead to the bird’s death. Tremors and convulsions have been reported in birds before they die; this can cause the flock to leave the site. Unaffected birds from the flock eventually escape due to the warning signal from the flock mate.

These agents have been tested on starlings (*Sturnidae*), blackbirds (*Turdus merula*), and passerines (*Passeriformes*) [15,83–86]. The United States Air Force has tested this poison on

seven air bases and concluded that it is effective in deterring these birds and a few others, such as crows (*Corvus Corax*) [87].

Even though Avitrol is highly effective, it is very difficult to dose it correctly to cause the desired effects without killing the birds. Birds may even die later, which can cause other social issues.

Another problem that has been noted is that birds avoid certain baits that they have experienced before. Gulls (*Larinae*) have been reported to notice this quickly. They stop eating what has been used as a bait. The problem with this is that there is a very limited number of baits that can be used, and each bait carries a different dose of Avitrol (i.e., the dose for a certain amount of bread is not the same for the same number of cornflakes).

4.3. Methyl Anthranilate—ReJeX-iT

ReJeX-iT, shown in Figure 3c, is the name for a brand that sells a bird repellent based on a natural substance found in some plants, called methyl anthranilate. For example, concord is a variety of grapes that many birds avoid eating because they contain methyl anthranilate.

This repellent works as a non-toxic substance to birds, which do not like its taste. It can be found in both liquid and powder and can be mixed in both food and water. It can also be sprayed in the air. Ortho-aminoacetophenone, which is also non-toxic, shows positive results in repelling or dispersing birds [88].

In [23], several tests were conducted with this product. They were performed in the laboratory on several bird species feeding on fruits, grains, truffles, and in water. It was concluded that ReJeX-iT can be effective if used in a high concentration. In some experiments, the applied dose of ReJeX-iT was insufficient and did not lead to the intended effect.

Methyl and dimethyl anthranilate have an unpleasant taste to birds. In [89], experiments were conducted with ducks and geese. They were given treated and untreated seeds. When only treated seeds were offered, both geese and ducks significantly reduced the amount they ate daily. The ducks showed a slightly higher tolerance compared to the geese. The experiments lasted from 2 to 4 days. The birds only increased the daily food dose due to hunger.

Methyl anthranilate was also used in a test conducted by Belant et al. [90] where it successfully repelled some bird species from water puddles in the field. However, another test conducted by Belant et al. [91] showed that the concentration used in the previous test was not effective for Canada goose (*Branta canadensis*). Belant et al. also concluded that geese did not learn from the previous contacts with the substance.

Problems with the application of ReJeX-iT prevented the testing of its effectiveness for repelling pond birds in [92]. But the results were promising, as the number of birds was reduced after treating the ponds with this repellent.

4.4. Summary

A summary of the studies that have considered chemical deterrents is provided in Table 3.

Table 3. Summary of the studies using chemical deterrents.

Author	Year	Bird Species	Area	Deterrent Technique	Success Rate	Negative Aspects	Conclusions
[77,78]	1988, 1990	N/A	Residential area	Chemical	N/A	N/A	Birds tend to not get used to it.
[79–81]	1976, 1984, 1988	N/A	Cities, agriculture, and airports	Chemical	N/A	N/A	Birds tend to not get used to it.
[82]	1997	Sturnidae	Laboratory	Tactile repellents	May be effective	N/A	It may be possible to develop non-lethal, plant-based dermal repellent.

Table 3. Cont.

Author	Year	Bird Species	Area	Deterrent Technique	Success Rate	Negative Aspects	Conclusions
[23]	1998	N/A	N/A	Tactile repellents	May be effective	N/A	Plant compounds that have been tested caused agitation and hyperactivity in the birds.
[23]	1998	N/A	N/A	Behavioral Repellents	N/A	Can cause disorientation and erratic behavior.	N/A
[15,83,84]	1983, 1983, 1990	N/A	N/A	Behavioral Repellents	Effective	If the dose is too high, it can lead to the bird's death.	Unaffected birds from the flock eventually escape due to the warning signal from the flock mate.
[15,83–87]	1983, 1983, 1990, 1970, 1973, 1970	Sturnidae, Turdus merula, Passeriformes, Laridae, Corvus Corax	Air bases	Behavioral Repellents	Effective	N/A	N/A
[23]	1998	Branta Canadensis, Laridae, Sturnidae	Laboratory, sanitary landfill, airports	ReJeX-iT	Effective	N/A	ReJeX-iT can be effective at deterring birds in certain situations, but the doses used in some studies were not effective.
[89]	1992	Anas platyrhynchos, Branta Canadensis	Laboratory	Dimethyl and Methyl anthranilate	Very Effective	N/A	When subjected only treated grain, both ducks and geese reduced their food intake.
[90]	1995	Larus delawarensis, Larus argentatus, Anas platyrhynchos	Pools of water in fields	Methyl anthranilate	Effective	N/A	N/A
[91]	1996	Branta Canadensis	N/A	Methyl anthranilate	Ineffective	N/A	Product concentration used in [90] did not repel this species.
[92]	1993	N/A	Ponds at airports	ReJeX-iT	Effective	N/A	Bird numbers decreased in treated ponds.


5. Exclusion Deterrents

These are devices or materials used to serve as a physical barrier. If access to a certain area, for example, where there is food or shelter, is restricted, the birds will leave the area and move on. There are also apparent barriers (i.e., there is no actual barrier).

Physical barriers are normally made up of wire mesh, polyethylene, or other synthetic materials and serve to prevent birds from approaching a specific area. They also serve to prevent them from nesting in these areas. The metal mesh can also be interconnected with electrified wires so that when birds land there they receive a harmless shock [93–95].

5.1. Overhead Netting

Overhead nets, shown in Figure 4a, are made up of several lines or wires interwoven. Nets may have smaller or larger meshes according to the bird species and are placed over a specific area. Birds can be deterred by the nets, even if the mesh spacing is sufficient for them to pass through. It is thought that birds are deterred by the fact that the mesh lines or wires are difficult to see.



(a)



(b)

Figure 4. Exclusion deterrents: (a) overhead net; (b) bird balls.

This method was initially recommended to prevent waterbirds (*Aequornithes*) from accessing aquaculture ponds [96]. Later, it was used to prevent birds from entering landfill

sites, picnic areas, and other areas [54]. The effectiveness of this method varies between bird species and has had more positive results on waterbirds [97].

Overhead nets do not need continuous attention from a human. Birds do not become habituated to them. Moreover, when birds manage to pass through the mesh, they become disorientated and susceptible to other dispersal techniques, such as hunters or air cannons. Although it is a solution that makes it difficult to collect fruit from a tree protected by nets, it solves the problem of the presence of birds in a permanent way. The main negative aspects are the associated costs and the difficult application in large areas [23].

5.2. Foam

Foam is a method that replaces soil when it comes to covering up an area. It is not a well-researched method, nor a widely used one, but from the few tests that have been carried out, it was possible to observe that the birds had a certain aversion to entering the foam covering [23].

5.3. Bird Balls

Bird balls, shown in Figure 4b, is a method that prevents birds from accessing aquaculture tanks. It works by placing balls on the tank surface. It helps by hiding the area beneath the spheres, thereby deterring birds from being attracted. Because it consists of several independent spheres, it is adaptable to obstacles that may arise in the water without affecting the positioning of the other spheres [23].

5.4. Summary

A summary of the studies that have considered exclusion deterrents is provided in Table 4.

Table 4. Summary of the studies using exclusion deterrents.

Author	Year	Bird Species	Area	Deterrent Technique	Success Rate	Negative Aspects	Conclusions
[93–95]	1978, 1981, 1981	N/A	N/A	Exclusion	N/A	N/A	N/A
[96]	1936	Aequornithes	Aquaculture ponds	Overhead Wires and Lines	Effective	N/A	Recommended as a method of deterring waterbirds from fishponds.
[54]	1981	N/A	Fish-rearing facilities	Overhead Wires and Lines	N/A	N/A	N/A
[97]	1990	Aequornithes	N/A	Overhead Wires and Lines	Effective	N/A	The effectiveness of overhead wires or lines varies widely among species and circumstances.
[23]	1998	N/A	Fruit trees	Overhead Wires and Lines	Effective	High costs and difficult application in large areas.	It solves the problem of the presence of birds in a permanent way.
[23]	1998	N/A	Sanitary landfill	Foam	May be effective	Its effectiveness would be reduced in rainy or windy weather.	It could be used to cover small areas that are particularly attractive to birds.
[23]	1998	N/A	Lakes, ponds ...	Bird Balls	May be effective	N/A	Are very easy to install and require significantly less maintenance.

6. Habitat Modification

Habitat modification is the removal or alteration of the natural characteristics of a site. It may include trees and shrubs, the removal of ponds, planting in areas without flora, planting crops that are not attractive to birds, such as tall grass, eliminating possible nesting areas, the use of exclusion methods barriers, and even chemical agents used in the birds' natural foods.

6.1. Tall Grass

The effectiveness of using tall grass, shown in Figure 5a, can be explained because it prevents birds from viewing and accessing food. Nevertheless, some bird species can feed even if tall grass exists [98]. In addition, there are areas, such as airports, where it is not possible to have tall grass, because it creates problems for clearly viewing the lights.



(a)



(b)

Figure 5. Habitat modification: (a) tall grass; (b) Benomyl.

Dekker and Zee [99] performed an experiment with “poor grass”, which was a mix of wildflowers and a small number of grasses. In a five-year period, they concluded that the number of birds in these areas was similar to the one observed when long grass was used. However, it changed the type of bird species that frequented these areas to smaller ones.

Modifying the habitat with a plow would bring worms to the top, which are food for many birds, making the area more attractive to birds. Therefore, it is advisable to use this method at times of less bird activity [100].

6.2. Fungicides

Benomyl and Tersan, shown in Figure 5b, are fungicides used to treat lawn fungus problems. These products have low toxicity for birds and have positive results in reducing earthworms [101]. Since earthworms are bird food, if they disappear, the birds will have to look for food elsewhere. Terraclor, which is also a fungicide, showed positive results in significantly reducing the number of earthworms at the Vancouver International Airport [101].

These products have been stopped from being used to reduce pesticides in the environment.

6.3. Other Techniques

Water Removal

This approach is based on the principle of removing the water to prevent the birds from resting there. Gulls (*Larinae*) use water areas to rest. By removing the water, the area is no longer attractive to the birds [102].

Feeding Changes

The feeding zone limits the presence of birds in each area. A study [102] reported that, on a landfill where some 60,000 gulls were believed to live close, they were dispersed to the surrounding landfills due to the lack of food.

6.4. Summary

A summary of the studies that have considered habitat modification methods is provided in Table 5.

Table 5. Summary of the studies using habitat modification methods.


Author	Year	Bird Species	Area	Deterrent Technique	Success Rate	Negative Aspects	Conclusions
[98]	1968	N/A	N/A	Tall Grass	N/A	Long grass can attract rodents and birds of prey.	Prevents some birds from accessing food.
[99]	1996	N/A	Airport	“Poor grass”	Effective	N/A	Bird numbers on poor grass were as low or lower than on long grass.
[100]	1996	N/A	N/A	Mowing at nighttime	Not Tested	N/A	Mowing late in the day or overnight can reduce the attractiveness of this activities.
[101]	1997	N/A	Airport	Mowing at nighttime	Effective	N/A	Mowing late in the day or overnight can reduce the attractiveness of this activities.
[102]	1988	Laridae	Landfill	Changing water/feeding zones	Effective	N/A	By removing the water/food, the area is no longer attractive to birds.

7. Removal Deterrents

This method consists of catching birds and releasing them away or eliminating them, either with traps, poison, or the use of lethal ammunition. It is a method that requires skills to be used, because it may use materials that can be lethal to humans as well. Using lethal methods would only work in the short term and only reduce the bird’s local population.

7.1. Traps

Traps, shown in Figure 6a, are one of the oldest methods [103]. They consist of cages and nets [104–106] that are used to capture the birds so that they can be released as far away as possible and in suitable habitats so that they do not return. But they can also be used to capture the bird and then kill it. There is another type of trap, called the pole trap, but it has negative results in saving birds, and it is illegal in many countries.

**Figure 6.** Removal deterrents: (a) traps; (b) live ammunition shooting; (c) surfactants; (d) falconry.

The operation of the traps depends on the number of birds in the population, the amount of food that is outside the trap, and whether the birds are already used to the presence of traps. Shake [103] found that traps were not effective in red-winged blackbirds (*Agelaius*) in corn fields, due to the number of birds in the group. Mott [93] noticed that when a small group of green-backed herons (*Butorides virescens*) was captured and released a few kilometers away, they did not return.

7.2. Live Ammunition Shooting

This is a method that consists of using lethal ammunition, as shown in Figure 6b. It is a method commonly used at airports to eliminate seagulls. It has limited effectiveness and acts as a deterrent. It was seen that, in the short term, it eliminated some gulls and frightened others, but, in the long term, they returned [9,107,108].

7.3. Surfactants

Surfactants, shown in Figure 6c, are chemical elements that keep birds away but in a non-lethal way and without causing damage to them. These chemicals are used with water cannons or sprinklers to control the birds [109–112]. This method works as follows: The water cannon spreads surfactants that penetrate the feathers, and, once wet, the body temperature of the bird lowers, and, depending on the environment, the bird may even die.

The most used surfactant is PA-14, and, in [113], it was used to control blackbirds (*Turdus merula*) and starling roosts (*Sturnidae*), but it did not cause any reduction in the local bird population.

7.4. Falconry

Falconry, shown in Figure 6d, is used to chase and eventually kill the birds in the area. Falconry was widely used in airports and aerodromes, with positive results. However, it was necessary to change its “launching” origin so that it would not cause habituation to the birds [107].

Heighway [107] found that, when using a set of eight peregrine falcons that were trained and commanded by two trainers, it took about two years to control a population of gulls (*Laridae*) [86,107]. Gulls (*Laridae*) show no signs of habituation to hawks [114]. Hahn [115] concluded that the use of falconry is not recommended in civil airfields.

This method has also been used to prevent gulls (*Laridae*) from nesting in Toronto [116]. To do this, the predatory birds were attached to perches and only occasionally allowed to fly. Falconry has also proven useful in preventing nesting by Canadian geese (*Branta canadensis*) in Canada, whereas other techniques such as pyrotechnics had no effect [27–29]. Another study [117] concluded that the use of goshawks (*Accipiter gentilis*) was not effective, since, when the wood pigeons (*Columba palumbus*) are dispersed, they will settle back down and feed normally.

In [118], a team visiting a landfill several times a day observed that the effectiveness of the deterrent methods varied depending on the time of day and the habituation of the gulls. To reach these conclusions, the team used various techniques, including firecrackers, falconry, shooting dead gulls into the air, and firing lethal ammunition [58,118].

Moreover, falconry only achieved positive results if it was practiced by well-qualified trainers. It is only possible to use this method when there is no harsh weather, rain, or strong winds and fog, which makes it difficult to control the gulls because they feed when these conditions occur [23,119,120]. Given that it is an unscheduled technique, it can be more effective. However, its use is recommended to reinforce other deterrents [23].

7.5. Summary

A summary of the studies that have considered removal deterrents is provided in Table 6.

Table 6. Summary of the studies using removal deterrents.

Author	Year	Bird Species	Area	Deterrent Technique	Success Rate	Negative Aspects	Conclusions
[103]	1968	Agelaius	Corn fields	Traps	Ineffective	N/A	Due to the number of birds in the group, it is impossible to catch them all.
[104–106]	1974, 1987, 1990	N/A	N/A	Traps	N/A	N/A	N/A
[93]	1978	Butorides virescens	Fish farm	Traps	Effective	Transportation costs	The birds were released 40 km from the point where they were trapped, and never came back.
[9,107,108]	1976, 1970, 1986	Larinae	Airport	Live Ammunition	Ineffective	Birds habituate easily.	It was seen that in the short term it was effective
[109–112]	1968, 1970, 1976, 1991	N/A	N/A	Surfactants	N/A	N/A	N/A
[113]	1997	Turdus merula, Sturnidae	N/A	Surfactants	Effective	38.2 million blackbirds and starlings were killed between 1974–1992.	PA-14 did solve local roost problems.
[107]	1976	Laridae	Airbase	Falconry, Pyrotechnics	Effective	It was necessary to replace two falcons each year.	Four goshawks were successfully used at an airbase in Holland to clear the runways from gulls.
[114]	1970	Laridae	Airbase	Falconry	Effective	N/A	Gulls showed no signs of habituating to the goshawks during the two-year study.
[115]	1996	Laridae	Military Airfield	Falconry	N/A	N/A	Not recommend as a routine method for bird control at civil airfields.
[116]	1978	Laridae	Airfields	Falconry, Pyrotechnics, Model Gulls	N/A	N/A	N/A
[27–29]	1985, 1986, 1987	Branta Canadensis	Airfields	Falconry	Ineffective	N/A	N/A
[117]	1983	Columba palumbus	Brassica fields	Falconry	Ineffective	N/A	After repeated attacks by the goshawk, the pigeons usually resettled and continued to feed.
[118]	1978	Laridae	Landfill	Falconry	Very effective	Some birds died	The effectiveness seemed to derive from the cumulative effects of several bird control episodes.
[23,119,120]	1998, 1965, 1980	Laridae	N/A	Falconry	N/A	Falcons cannot fly with bad weather.	Dealing with gulls with bad weather is a problem.

8. Other Deterrent Techniques

8.1. Lure Area

Lure areas, shown in Figure 7a, are created to attract and trap birds so that they are not in areas where they should not be [121]. The best option is using food to attract birds. In agricultural fields, this method is applied through perches to intercept the birds. Thus, the birds are distracted from the crops and feed on the perch. Nevertheless, to attract birds, it is necessary to take into consideration the distance to which the birds should not go.

These attraction areas have proved to have positive results with waterfowls and blackbirds [121].

8.2. Magnets

This approach requires two magnetic devices, shown in Figure 7b, hanging along a wire. This wire is hung along places that the birds frequent for both nesting and resting. This device creates a magnetic field that disorients the birds, which will then avoid the areas that have these devices. This can be explained by the fact that birds use the earth's natural magnetic field to orient themselves [122–125].

Belant and Ickes [126] tested this method, and it proved to be useless in deterring European starlings (*Sturnus vulgaris*). More testing is needed to confirm the effectiveness of this method, since it has only been proven to disorient birds and not to disperse them.




Figure 7. Other techniques: (a) lure area; (b) magnets; (c) microwaves; (d) laser.

8.3. Microwaves

Microwaves, shown in Figure 7c, are electromagnetic waves with frequencies ranging from 300 MHz to 300 GHz that can cause stress, discomfort, and disorientation [122–125]. If the energy caused by electromagnetic fields is too high, it can cause physical problems for birds, which leads to the birds avoiding them. Humans can detect these energies below 1 mW/cm^2 and at maximum power densities below 100 mW/cm^2 [127,128]. If the power is higher, thermal changes begin to be felt. In birds, these changes occur at a power of 50 mW/cm^2 [129]. The effectiveness of this method is questionable, but if the power is increased, the effect will be felt. For example, at a power of $10\text{--}50 \text{ mW/cm}^2$, there may be temporary muscular and neurophysiological problems [130,131]. These problems affect the ability to extend the legs and wings, so birds collapse [130,131].

In [131], tests were performed with hens (*Gallus gallus domesticus*). One feeder was exposed to a radiation intensity of 40 mW/cm^2 while the other was not. The hens (*Gallus gallus domesticus*) chose the feeder without radiation. The hens only returned to the first feeder 4 days after removing radiation from it. Furthermore, they avoided the feeder when radiation was applied to it again.

Some studies have concluded that radars can affect birds [132–136]. Short et al. [76] studied the possibility of using radar signals to disperse birds without the radiation reaching levels considered dangerous to humans and birds.

8.4. Laser

Lasers, shown in Figure 7d, produce electromagnetic waves in the visible and infrared light frequency ranges. These waves associated with the emitted light can cause birds to feel sick [23]. This decreases the possibility of birds staying in these places.

Lasers were suggested by Lustik in [137]. Although the tests showed that the laser was effective on starlings (*Sturnidae*), mallards (*Anas platyrhynchos*), and gulls (*Laridae*), the beam had to be aimed at specific areas of the bird. For example, if it was aimed at the feathers, they would not react, and if the laser managed to reach a certain temperature, there was the possibility of igniting the feathers. A particular test showed that the use of a flashing light directed at some birds could cause hemorrhages in their eyes, but the gulls showed no discomfort or reaction, not even with the light pointed directly at their eyes [137,138]. In [139], Mossler performed tests on gulls using a helium-neon laser. In this case, the gulls showed some limited behavioral reactions, but it was not enough to disperse them or prevent them from feeding.

Although lasers are a method with positive results, they can be dangerous to human beings [23], so their use is not recommended.

8.5. Summary

A summary of the studies that have considered other deterrent techniques is provided in Table 7.

Table 7. Summary of the studies using other deterrent techniques.

Author	Year	Bird Species	Area	Deterrent Technique	Success Rate	Negative Aspects	Conclusions
[121]	1976	Anseriformes	Agriculture	Lure Area	N/A	N/A	Attracting and holding birds so that they will not go elsewhere.
[122–125]	1975, 1974, 1978, 1981	N/A	N/A	Magnetic Field, Microwaves	N/A	N/A	N/A
[126]	1997	<i>Sturnus vulgaris</i>	N/A	Magnetic Field	Ineffective	N/A	Only been proven to disorient birds and not to disperse them.
[127,128]	1971, 1973	N/A	N/A	Microwaves	N/A	N/A	N/A
[129]	1985	N/A	N/A	Microwaves	N/A	N/A	N/A
[130,131]	1965, 1969	<i>Laridae</i> , <i>Melopsittacus undulatus</i> , <i>Gallus gallus domesticus</i> , <i>Columbidae</i>	Laboratory	Microwaves	N/A	The radiation levels are considerably higher than the levels that are safe for humans.	N/A
[76,132–136]	1996, 1946, 1949, 1954, 1971, 1972	N/A	N/A	Microwaves	N/A	N/A	Few studies have reported that radars have caused behavioral changes in flying birds.
[137,138]	1972, 1965	<i>Sturnidae</i> , <i>Anas platyrhynchos</i> , <i>Laridae</i>	Laboratory	Laser	N/A	Could cause hemorrhage in birds' eyes.	Not recommended
[139]	1980	<i>Laridae</i>	Landfill	Laser	Ineffective	N/A	Not recommended

9. Discussion

This section draws the main conclusions from this research. Current gaps are identified and strategies for future research are proposed. Table 8 summarizes the different methods and techniques used as bird deterrent solutions for crop protection.

Table 8. Summary of different methods and techniques used as bird deterrent solutions.

Techniques	Methodology	References	Requires Maintenance	Cost of Use	Creates Habituation	Presents Danger to Humans	Presents Danger to Birds	Requires Qualified Person
Visual Deterrents	Scarecrows	[4–19]	No	Low	Yes	No	No	No
	Reflectors	[20–22]	No	Low	Yes	No	No	No
	Hawk Kites and Balloons	[23]						
	Dead Bird Models	[15,24–30]	No	Low	Yes	No	No	No
	Aircraft	[23]	Yes	High	No	Yes	Yes	Yes
	Radio-Controlled Aircraft	[6,15,31–36]	Yes	High	Yes	No	No	Yes
	Light	[13,15,25,37–45]	Yes	Medium	Yes	No	No	No
Auditory Deterrents	Shotguns and Rifles	[13,18,33,46–51]	Yes	High	Yes	Yes	Yes	Yes
	Pyrotechnics	[23,25,52–55]	No	High	Yes	Yes	Yes	Yes
	Gas Cannons	[53,54,56–60]	Yes	Low	Yes	Yes	No	No
	Av-Alarm	[15,16,25,61–69]	No	Low	Yes	Yes	No	No
	Sound of Predators	[70,71]	No	Low	Yes	No	No	No
	High Sounds	[72]	No	Low	Yes	Yes	No	No
	UltraSounds	[73,74]	No	Low	No	No	No	No
Chemical Deterrents	InfraSounds	[75]	No	Low	No	No	No	No
	Tactile	[81]	Yes	Low	No	No	No	Yes
	Behavioural	[15,82–86]	Yes	Low	No	Yes	Yes	Yes
Exclusion	Methyl Anthranilate Rejex-It	[87–91]	Yes	Medium	No	No	No	No
	Overhead Wires and Lines	[95,96]	Yes	High	No	No	No	No
	Foam	[23]	Yes	Medium	No	No	No	No
Habitat Modification	Bird Balls	[23]	No	Low	No	No	No	No
	Tall Grass	[97,98]	No	Low	No	No	No	No
	Benomyl and Tersan	[99]	No	High	No	No	Yes	Yes
Removal	Others	[100]	No	Low	No	No	No	No
	Traps	[92,101–104]	No	Medium	No	No	Yes	No
	Live Ammunition Shooting	[9,105,106]	Yes	High	Yes	Yes	Yes	Yes
	Surfactants	[107–111]	Yes	Medium	No	No	Yes	Yes
Others	Falconry	[23,24,28,29,58,86,105,112–118]	No	High	No	No	Yes	Yes
	Lure Areas	[119]	Yes	Low	No	No	No	No
	Magnets	[120–124]	No	High	Yes	No	No	No
	Microwave	[75,125–134]	Yes	High	No	Yes	Yes	No
	Laser	[135–137]	Yes	High	No	Yes	Yes	No

Scarecrows: Scarecrows are a very versatile tool that can be applied both on land and water; they are very mobile and cheap to build. They can be combined with other bird deterrent techniques to improve performance. In the long term, they are not effective, so they are best suited for occasional bird invasions and should be used in smaller areas.

Reflectors and Reflecting Tape: Reflective tapes are easy to install and can quickly be transferred to another area. Their effectiveness can be improved when combined with other bird deterrent techniques, so their use in agriculture and at airports with more moderate use is recommended.

Hawk kites and balloons: Kites and balloons can be easily deployed and can be moved to other locations with ease, but have many limiting factors such as strong winds and rain or even the difficulty to keep the balloons inflated. These techniques must be complemented with other approaches to increase their effectiveness. Therefore, this technique is recommended only in short-term situations.

Dead bird models: When used alone, they can be effective for a short time, but they are perfect for integrating into a bird deterrent program.

Aircraft: As discussed above, this type of technique is not recommended at all. It is too risky for the aircraft tripulants, because birds can do real damage to the aircraft. That is why it is necessary to deter birds from airports.

Radio-Controlled Aircraft or UAV: Some advantages of this implementation are that the time it takes the birds to get used to this technique is much longer than the techniques mentioned above. Moreover, making several passes with the aircraft can even cause the birds to leave the site completely. It is also applicable to a wider range of bird species. Disadvantages are that it requires a skilled operator and is very labor intensive. There is also the need for landing and landing areas, and it cannot be used in adverse weather conditions. On the other hand, if UAVs are used, a human pilot is not required, but the use of optimization algorithms is necessary to improve their efficiency and autonomy.

Lights: Flashing and strobe lights can be useful for scaring birds, but they can be even more effective when used in conjunction with other techniques. Spotlights may not be as effective, because they can attract birds in certain weather conditions. They are easy to install in places such as airports and agricultural fields. They are not expensive and are quite effective at scaring away certain bird species at night. Their efficiency as a bird deterrent has not been proven.

Shotguns and rifles with real ammunition: This method is not recommended for the safety of humans, as someone could be hit by the shot. It requires authorization and knowledge to handle these weapons. Furthermore, it is costly, as the ammunition used is single-use and is relatively expensive.

Pyrotechnics: Pyrotechnics are among the most widely used approaches when it comes to bird dispersal. It is a highly effective technique, but only in the short term, due to the habituation it causes in the birds. Thus, birds stop being frightened by the noises that these devices produce. They are often used more in the form of rifles or pistols to facilitate their mobility. It is believed that the effectiveness of this method may vary with different species of bird. To be more effective, this method should be used only when many birds are grouped together. Pyrotechnics have many advantages such as their range; the blast has a stronger shockwave than a shot, so it also helps scaring birds away, and they can be highly effective when used in conjunction with other deterrents. It also has disadvantages, such as the possible death of birds. It cannot be used in all areas, since if it is used in areas with dry vegetation, it can cause fires. It requires highly skilled labor to reduce the high risk of handling. Another disadvantage of this approach is that it produces a lot of waste, such as cartridges from the devices used.

Air cannons: Cannons have proven to be effective in large areas and do not require continuous attention from the owner. However, they are only effective for a brief time. Furthermore, cannons with less safety devices should not be used in certain places, because they present a fire hazard.

AV-alarm: The positive side of this device is that it does not need constant attention from the owner, and, if it is moved frequently, it will become more effective. On the downside, birds can easily become accustomed to sounds, and the sounds emitted by these devices can put the bird's life at risk. These devices can also carry risks to human health. So, hearing protection equipment must be worn when one is near one of these devices in operation.

Predators sounds: This method is a little uncertain, because it can both disperse or attract birds. Although there have been some positive results reported in studies, it is not possible to confirm its effectiveness.

High Sounds: Like the other auditory deterrents, this method ceases to be effective within a short time. Furthermore, this method is not very human-friendly, as these sounds can also cause severe hearing damage.

Ultrasound and Infrasound: This method would be quite good because it would not affect humans, since they do not capture such frequencies and, therefore, would go unnoticed. However, it is ineffective, because birds also do not capture these types of frequencies.

Tactile deterrents: It is difficult to accurately assess how effective sticky chemicals are, due to the lack of studies that evaluate their effectiveness. They require some work to be implemented, which includes studying all corners, areas, and poles where birds may land and treating all of them. They are estimated to last for a year or so, depending on the weather conditions. They have proven not to be effective in temperatures below -9°C . Sticky materials are not exactly pleasing to the eye, so this may limit their use.

Behavioral deterrents: This method requires several steps before it will work. It requires getting the bait and the poison, the right dosing, and waiting for the birds to be attracted to the bait. Behavioral-alteration-type chemicals are recommended to be part of a bird repellent program. However, some limitations apply to the use of this technique at airports. Since the bait can attract birds into the airport at peak traffic times, this is not recommended at all.

Methyl Anthranilate—ReJeX-iT: It has the potential to repel a limited spectrum of bird species. It is natural and has a low degree of toxicity. However, one must always pay attention to the formula applied, its concentration, and how regularly it is applied. Cost can also be a negative factor, as it can get expensive if a large area needs to be covered. Nevertheless, its use is recommended.

Overhead Netting: This method is recommended for small areas that cannot be monitored continuously by a human.

Foam: Its effectiveness depends on weather conditions, such as rain or wind, which could eliminate the foam or remove it. It can be used in small areas.

Bird Balls: Its operation depends on wind conditions, because it is a light material that is easily moved with the force of the wind. It is easy to use and has a low cost. Since it is a new method, there are no studies that assess its effectiveness.

Tall Grass: This method is useful because it reduces the number of species. However, it becomes dangerous in certain situations, because, in this type of habitat, there is food for large birds such as hawks and owls, and, in places such as airports, this may lead to negative consequences.

Traps: This method can be a time-consuming and expensive process. Depending on the complexity of the trap, it may require skilled labor. Furthermore, it is a solution that may work only in the short term.

Live Ammunition Shooting: Lethal ammunition is only used to increase the effectiveness of other combined techniques. This method must be used sparingly and requires specific licenses.

Surfactants: Water sprays, with or without surfactants, are recommended as a lethal method of bird control. It is also used in the short term to disperse bird flocks, but pyrotechnics are preferable for that case.

Falconry: Since hawks are a real threat, the birds are not used to their presence. Since it is an unscheduled technique, it is more effective. However, qualified people are required, and there is the impediment to flying in adverse weather conditions. The use of falconry is recommended to reinforce other deterrents.

Lure Area: It requires a lot of work to study the birds' flying patterns to implement the lure area.

Magnets: It is not recommended due to a lack of studies that prove that birds are deterred by this method.

Microwaves: From the studies and tests carried out, it was concluded that it would only be effective to use radiation if it reached levels that were already dangerous to human health. Therefore, the use of this method is not recommended at all.

Laser: Although it is a method with positive results, the energies created by them would be dangerous for human beings, so its use is not recommended.

10. Conclusions

Of the various pests that exist for agriculture, birds are one of the biggest and most damaging to farmers, and possibly the most difficult to control. This survey presented

a comparative analysis of bird deterrent techniques for crop protection. It introduced the related concepts. Then, visual, auditory, chemical, exclusion, habitat modification, removal, and other deterrents solutions were presented. Their results, strengths, and weaknesses were discussed. Finally, current gaps were identified and perspectives on future developments were discussed.

Despite the availability of bird deterrents, there are still many challenges for effectively protecting crops from bird damage. These challenges include the need for cost-effective solutions, the ability to adapt to changing bird populations, and the potential for negative impacts on non-target species and the environment. Nevertheless, there are also several opportunities for improvement in bird deterrent solutions for crop protection. These opportunities include the development of new and innovative deterrents, the integration of multiple deterrents for increased effectiveness, and the use of technology to enhance the monitoring and evaluation of deterrent effectiveness.

Thus, bird deterrent solutions for crop protection are a complex and multifaceted issue, and there is a need for continued research and development to improve their effectiveness and minimize negative impacts.

The research that is presented in this paper is a first step in an ongoing effort to propose, in the context of smart farming, a new bird deterrent technological solution based on the concepts of the Internet of Things (IoT), wireless mesh networks, and smart drones.

Author Contributions: Conceptualization, E.B.M. and L.G.P.S.L.; methodology, E.B.M. and L.G.P.S.L.; validation, P.D.G., J.M.L.P.C. and V.N.G.J.S.; formal analysis, P.D.G., J.M.L.P.C. and V.N.G.J.S.; investigation, E.B.M. and L.G.P.S.L.; writing—original draft preparation, E.B.M. and L.G.P.S.L.; writing—review and editing, P.D.G., J.M.L.P.C. and V.N.G.J.S.; supervision, J.M.L.P.C. and V.N.G.J.S.; funding acquisition, J.M.L.P.C. and V.N.G.J.S. All authors have read and agreed to the published version of the manuscript.

Funding: J.M.L.P.C. and V.N.G.J.S. acknowledge that this work is funded by FCT/MCTES through national funds and when applicable co-funded EU funds under the project UIDB/50008/2020. P.D.G. thanks the support provided by the Center for Mechanical and Aero-space Science and Technologies (C-MAST) under the project UIDB/00151/2020.

Conflicts of Interest: The authors declare no conflict of interest.

References

1. Montràs-Janer, T.; Knape, J.; Nilsson, L.; Tombre, I.; Pärt, T.; Månsson, J. Relating National Levels of Crop Damage to the Abundance of Large Grazing Birds: Implications for Management. *J. Appl. Ecol.* **2019**, *56*, 2286–2297. [[CrossRef](#)]
2. Henrichs, H.M.; Boulanger, J.R.; Curtis, P.D. Limiting Bird Damage to Fruit Crops in New York: Damage Assessments and Potential Management Strategies for the Future Wildlife Damage Management. In Proceedings of the Wildlife Damage Management, Clemson, SC, USA, 25–28 March 2013; p. 180.
3. Pinowski, J.; Zając, Z.R. Damage to Crops Caused by Bird in Central Europe. In *Granivorous Birds in the Agricultural Landscape*; PWN: Warszawa, Poland, 1990; pp. 333–345.
4. Frings, H.M. *Frings Behavioral Manipulation (Visual, Mechanical, and Acoustical)*; Academic Press: Cambridge, MA, USA, 1967; pp. 387–475.
5. Hussain, I. *Trapping, Netting and Scaring Techniques for Bird Control*; Brooks, J.E., Ahmad, E., Hussain, I., Eds.; Pakistan Agricultural Research Council: Islamabad, Pakistan, 1990; pp. 187–191.
6. Littauer, G. *Avian Predators. Frightening Techniques for Reducing Bird Damage at Aquaculture Facilities*; Southern Regional Aquaculture Center: Uvalde, TX, USA, 1990; Volume 401.
7. Stickley, A.R.; Mott, D.F.; King, J.O. Short-Term Effects of an Inflatable Effigy on Cormorants at Catfish Farms. *Wildl. Soc. Bull.* **1995**.
8. Andelt, W.F.; Woolley, T.P.; Hopper, S.N. Effectiveness of Barriers, Pyrotechnics, Flashing Lights, and Scarey Man for Detering Heron Predation on Fish. *Wildl. Soc. Bull.* **1997**, *25*, 686–694.
9. Blokpoel, H. *Bird Hazards to Aircraft*; Clarke, Irwin and Company Limited: Toronto, ON, Canada, 1976; Volume 326.
10. Conover, M.R. Response of Birds to Raptor Models. In Proceedings of the Bird Control Seminar 8, Bowling Green, OH, USA, 30 October–1 November 1979; pp. 16–24.
11. Conover, M.R. Pole-Bound Hawk-Kites Failed to Protect Maturing Cornfields from Blackbird Damage. In Proceedings of the Bird Control Seminar 9, Bowling Green, OH, USA, 4–6 October 1983; pp. 85–90.
12. Conover, M.R. Protecting Vegetables from Crows Using an Animated Crow-Killing Owl Model. *J. Wildl. Manag.* **1985**, *49*, 643. [[CrossRef](#)]

13. Boag, D.A.; Lewin, V. Effectiveness of Three Waterfowl Deterrents on Natural and Polluted Ponds. *J. Wildl. Manag.* **1980**, *44*, 145–154. [CrossRef]
14. Hothem, R.L.; DeHaven, R.W. Raptor-Mimicking Kites for Reducing Bird Damage to Wine Grapes. In Proceedings of the Vertebrate Pest Conference 10, Monterey, CA, USA, 23–25 February 1982; pp. 171–178.
15. DeFusco, R.P.; Nagy, J.G. Frightening Devices for Airfield Bird Control. Ph.D. Thesis, Colorado State University, Fort Collins, CO, USA, 1983; p. 274.
16. LGL Limited. *Handbook of Wildlife Control Devices and Chemicals*; LGL Ltd.: Ottawa, ON, Canada, 1987; p. 102.
17. Nakamura, K. Estimation of Effective Area of Bird Scarers. *J. Wildl. Manag.* **1997**, *61*, 925. [CrossRef]
18. Nomsen, D.E. *Preventing Waterfowl Crop Damage*; Knittle, C., Parker, R.D., Eds.; United States Fish Wildlife Service: Washington, DC, USA, 1989.
19. Naggiar, M. *Man vs. Birds*; Florida Wildlife: Melbourne, FL, USA, 1974.
20. Bruggers, R.L.; Brooks, J.E.; Dolbeer, R.A.; Woronecki, P.P.; Pandit, R.K.; Tarimo, T.; Hoque, M. Responses of Pest Birds to Reflecting Tape in Agriculture. *Wildl. Soc. Bull.* **1986**, *14*, 161–170.
21. Dolbeer, R.A.; Woronecki, P.P.; Bruggers, R.L. Reflecting Tapes Repel Blackbirds from Millet, Sunflowers, and Sweet Corn. *Wildl. Soc. Bull.* **1986**, *14*, 418–425.
22. Summers, R.W.; Hillman, G. Scaring Brent Geese Branta Bernicla from Fields of Winter Wheat with Tape. *Crop. Prot.* **1990**, *9*, 459–462. [CrossRef]
23. Transport Canada, Evaluation of the Efficacy of Products and Techniques for Airport Bird Control. Available online: <https://tc.canada.ca/en/aviation/publications/evaluation-efficacy-products-techniques-airport-bird-control-03-1998-tp-13029> (accessed on 20 December 2022).
24. Naef-Daenzer, L. Scaring of Carrion Crows (Corvus Corone Corone) by Species-Specific Distress Calls and Suspended Bodies of Dead Crows. In Proceedings of the Bird Control Seminar, Bowling Green, OH, USA, 4–6 October 1983; pp. 91–95.
25. Koski, W.R.; Richardson, W.J. *Review of Waterbird Deterrent and Dispersal Systems for Oil Spills*; Association Conservation Canada Environment, PACE: Toronto, ON, Canada, 1976.
26. Inglis, I.R. *Visual Bird Scarers: An Ethological Approach*; Wright, E.N., Inglis, I.R., Feare, C.J., Eds.; British Crop Protection Council: Croydon, UK, 1980; pp. 161–170.
27. Watermann, U. *Ring-Billed Gull Control Programme at Tommy Thompson Park*; Report by U.W. Enterprises for Metropolitan Toronto and Region Conservation Authority: Downsview, ON, Canada, 1985; p. 24.
28. Watermann, U. *Ring-Billed Gull Control Programme at Tommy Thompson Park*; Report by U.W. Enterprises for Metropolitan Toronto and Region Conservation Authority: Downsview, ON, Canada, 1986; p. 26.
29. Watermann, U. *Ring-Billed Gull Control Programme at Tommy Thompson Park*; Report by U.W. Enterprises for Metropolitan Toronto and Region Conservation Authority: Downsview, ON, Canada, 1987; p. 22.
30. Watermann, U.; Cunningham, G. *Ring-Billed Gull Control Programme, Tommy Thompson Park*; Bird Control International: Milton, ON, Canada, 1990.
31. Saul, E.K. Birds and Aircraft: A Problem at Auckland's New International Airport. *J. R. Aeronaut. Soc.* **1967**, *71*, 366–376. [CrossRef]
32. Ward, J.G. *Use of a Falcon-Shaped Model Aircraft to Disperse Birds*; LGL Ltd.: Ottawa, ON, Canada, 1975.
33. Parsons, J.L.; Hiscock, E.H.J.; Hicklin, P.W. *Reduction of Losses of Cultured Mussels to Sea Ducks*; Economic Regional Development Agreement Report No. 17; Nova Scotia Department of Fisheries, Industrial Development Division: Halifax, NS, Canada, 1990; p. 69.
34. BSCE "The Green Booklet". *Some Measures Used in Different Countries for Reduction of Bird Strike Risk around Airports*; Aerodrome Working Group, Bird Strike Committee Europe: Helsinki, Finland, 1988; p. 73.
35. Solman, V.E.F. Birds and Aviation. *Env. Conserv.* **1981**, *8*, 45–51. [CrossRef]
36. Mesquita, R.; Gaspar, P.D. A Novel Path Planning Optimization Algorithm Based on Particle Swarm Optimization for UAVs for Bird Monitoring and Repelling. *Processes* **2021**, *10*, 62. [CrossRef]
37. Krzysik, A.J. *A Review of Bird Pests and Their Management*; Technical Report; U.S. Army Construction Engineering Research Laboratory: Champaign, IL, USA, 1987; p. 114.
38. Lawrence, J.H., Jr.; Bauer, A.B.; Childers, C.A.; Coker, M.J.; Eng, R.K.; Kerker, R.; Mas, G.E.; Naish, J.M.; Potter, J.G.; Rhodes, G.F.; et al. *Bird Strike Alleviation Techniques*; McDonnell Douglas Corp: Columbus, OH, USA, 1975; Volume 1.
39. Zur, B.J. Bird Strike Study; Air Transport World. 1982. Available online: <https://tc.canada.ca/en/aviation/publications/evaluation-efficacy-products-techniques-airport-bird-control-03-1998-tp-13029/literature-cited> (accessed on 15 December 2022).
40. Briot, J.L. Last French Experiments Concerning Bird-Strike Hazards Reduction. In Proceedings of the Bird Strike Committee Europe 18, Copenhagen, Denmark, 26–30 May 1986; pp. 202–208.
41. Bahr, J.; Erwin, R.; Green, J.; Buckingham, J.; Peel, H. *A Laboratory Assessment of Bird Responses to an Experimental Strobe Light Deterrent*; The Delta Environmental Management Group Ltd. and Southwest Research Institute: Sidney, BC, Canada, 1992.
42. Laty, M. Startling of Birds by Light: Experimental Measures, Current Research. In Proceedings of the Bird Strike Committee Europe 11, London, UK, 13–17 May 1976.
43. Belton, P. *Effects of Interrupted Light on Birds*; Simon Fraser University: Burnaby, Canada, 1976.
44. Solman, V.E.F. Aircraft and Birds. In *Proceedings of the Bird Control Seminar 7*; National Research Council: Ottawa, ON, Canada, 1976; pp. 83–88.

45. Green, J.; Bahr, J.; Erwin, R.; Buckingham, J.; Peel, H. *Reduction of Bird Hazards to Aircraft: Research and Development of Strobe Light Technology as a Bird Deterrent*; San Antonio-Texas: Vancouver, BC, USA, 1993.
46. United States Department of the Interior Methods for Dispersing Birds. *Part IX in Oil and Hazardous Substances Pollution Plan*; United States Department of the Interior Methods for Dispersing Birds: Atlanta, GA, USA, 1977; pp. 48–58.
47. Lagler, K.F. The Control of Fish Predators at Hatcheries and Rearing Stations. *J. Wildl. Manag.* **1939**, *3*, 169. [\[CrossRef\]](#)
48. Davidson, P.E. The Oystercatcher—A Pest of Shellfisheries. In *The Problems of Birds As Pests*; Elsevier: Amsterdam, The Netherlands, 1968; pp. 141–155.
49. Anderson, J.M. *Merganser Predation and Its Impact on Atlantic Salmon Stocks in the Restigouche River System*; Atlantic Salmon Federation: St. Andrews, UK, 1986.
50. The Nature Conservancy Council. *Fishfarming and the Safeguard of the Natural Marine Environment of Scotland*; The Nature Conservancy Council: Edinburgh, UK, 1989.
51. EIFAC—European Inland Fisheries Advisory Commission. Working Party on Prevention and Control of Bird Predation in Aquaculture and Fisheries Operations. 1988. Available online: <https://tc.canada.ca/en/aviation/publications/evaluation-efficacy-products-techniques-airport-bird-control-03-1998-tp-13029/literature-cited> (accessed on 15 December 2022).
52. Coniff, R. Why Catfish Farmers Want to Throttle the Crow of the Sea. *Smithson. J.* **1991**, *22*, 44–45.
53. Mott, D.F. Dispersing Blackbirds and Starlings from Objectionable Roost Sites. In Proceedings of the Vertebrate Pest Conference 9, Sacramento, CA, USA, 4–6 March 1980; pp. 38–42.
54. Salmon, T.P.; Conte, F.S. *Control of Bird Damage at Aquaculture Facilities*; United States Fish Wildlife Service, and Wildlife Management Leaflet: Atlanta, GA, USA, 1981; Volume 475.
55. Salmon, T.P.; Conte, F.S.; Gorenzel, W.P. *Bird Damage at Aquaculture Facilities*; Institute of Agriculture and Natural Resources, University of Nebraska: Lincoln, UK, 1986.
56. Aguilera, E.; Knight, R.L.; Cummings, J.L. An Evaluation of 2 Hazing Methods for Urban Canada Geese. *Wildl. Soc. Bull.* **1991**, *19*, 32–35.
57. Feare, C.J. Ecological Studies of the Rook (*Corvus Frugilegus* L.) in North-East Scotland. Damage and Its Control. *J. Appl. Ecol.* **1974**, *11*, 897. [\[CrossRef\]](#)
58. Nelson, P. Serious Pests Need Serious Treatment. *Orchard. N. Z.* **1990**, *63*, 25–27.
59. Risley, C.; Blokpoel, H. Evaluation of Effectiveness of Bird-Scaring Operations at a Sanitary Landfill Site near CFB Trenton, Ontario, Canada. In Proceedings of the Wildlife Hazards to Aircraft Conference and Training Workshop, Charleston, SC, USA, 22–25 May 1984; pp. 265–273.
60. Miller, G.W.; Davis, R.A. *Independent Monitoring of the 1990 Gull Control Program at Britannia Sanitary Landfill Site*; LGL Ltd.: King City, CA, USA, 1990.
61. Miller, G.W.; Davis, R.A. *Monitoring of a Gull Control Program at Britannia Sanitary Landfill Site: Autumn 1989*; LGL Ltd.: King City, CA, USA, 1990.
62. Jarvis, M.J.F. Problem Birds in Vineyards. *Deciduous Fruit Grow.* **1985**, *35*, 132–136.
63. Nelson, J.W. Bird Control in Cultivated Blueberries. In *Proceedings of the Bird Control Seminar 5*; Virginia Department of Agriculture And Commerce: Richmond, VA, USA, 1970; pp. 98–100.
64. Potvin, N.; Bergeron, J.-M.; Genest, J. Comparaison de Méthodes de Répression d’oiseaux s’attaquant Au Maïs Fourrager. *Can. J. Zool.* **1978**, *56*, 40–47. [\[CrossRef\]](#)
65. Booth, T.W. *Bird Dispersal Techniques*; Institute of Agriculture and Natural Resources, University of Nebraska: Lincoln, NE, USA, 1983.
66. Bomford, M.; O’Brien, P.H. Sonic Deterrents in Animal Damage Control: A Review of Device Tests and Effectiveness. *Wildl. Soc. Bull.* **1990**, *18*, 411–412.
67. Devenport, E.C. Wild Bird Control. County Program Addresses Health and Nuisance Problems. *Environ. Health* **1990**, *53*, 25–27.
68. Thompson, R.D.; Johns, B.E.; Grant, C.V. Cardiac and Operant Behavior Response of Starlings (*Sturnus Vulgaris*) to Distress and Alarm Sounds. In *Proceedings of the Bird Control Seminar*. 1979, pp. 119–124. Available online: <https://digitalcommons.unl.edu/cgi/viewcontent.cgi?article=1016&context=icwdmbirdcontrol> (accessed on 15 December 2022).
69. Crummett, J.G. *A Study of Bird Repelling Techniques for Use during Oil Spills*; University of Nebraska-Lincoln: Washington, DC, USA, 1973.
70. Crummett, J.G. *Bird Dispersal Techniques for Use in Oil Spills*; University of Nebraska-Lincoln: Washington, DC, USA, 1973.
71. Gunn, W.W.H. Experimental Research on the Use of Sound to Disperse Dunlin Sandpipers. 1973. Available online: <https://www.arlis.org/docs/vol1/I/30850927.pdf> (accessed on 16 December 2022).
72. Thompson, R.D.; Grant, C.V.; Pearson, E.W.; Corner, G.W. Differential Heart Rate Response of Starlings to Sound Stimuli of Biological Origin. *J. Wildl. Manag.* **1968**, *32*, 888. [\[CrossRef\]](#)
73. Thiessen, G.J.; Shaw, E.A.G.; Harris, R.D.; Gollop, J.B.; Webster, H.R. Acoustic Irritation Threshold of Peking Ducks and Other Domestic and Wild Fowl. *J. Acoust. Soc. Am.* **1957**, *29*, 1301–1306. [\[CrossRef\]](#)
74. Beuter, K.J.; Weiss, R. Properties of the Auditory System in Birds and the Effectiveness of Acoustic Scaring Signals. In Proceedings of the Bird Strike Committee Europe, Copenhagen, Denmark, 26–30 May 1986; pp. 60–73.
75. Hamershock, D.M. *Ultrasonics as a Method of Bird Control*; Wright Lab Wright-Patterson AFB: Dayton, OH, USA, 1992.
76. Short, J.J.; Kelley, M.E.; McKeeman, J. Recent Research into Reducing Birdstrike Hazards. In Proceedings of the International Bird Strike Committee Proceedings and Papers 23, London, UK, 24–28 May 1996; pp. 381–407.

77. Fitzwater, W.D. Solutions to Urban Bird Problems. In *Proceedings of the Vertebrate Pest Conference 13*. 1988, pp. 254–259. Available online: <https://www.arlis.org/docs/vol1/1/30850927.pdf> (accessed on 16 December 2022).
78. Woronecki, P.P.; Dolbeer, R.A.; Seamans, T.W. Use of Alpha-Chloralose to Remove Waterfowl from Nuisance and Damage Situations. In *Proceedings of the Vertebrate Pest Conference 14*. 1990, pp. 343–349. Available online: <https://escholarship.org/uc/item/9g52w6gd> (accessed on 16 December 2022).
79. Clark, D.O. An Overview of Depredating Bird Damage Control in California. In *Proceedings of the—Bird Control Seminar 7*; 1976; pp. 21–27. Available online: <https://digitalcommons.unl.edu/icwdmbirdcontrol/47/> (accessed on 25 December 2022).
80. Conover, M.R. Comparative Effectiveness of Avitrol, Exploders, and Hawk-Kites in Reducing Blackbird Damage to Corn. *J. Wildl. Manag.* **1984**, *48*, 109. [CrossRef]
81. Knittle, C.E.; Cummings, J.L.; Linz, G.M.; Besser, J.F. An Evaluation of Modified 4-Aminopyridine Baits for Protecting Sunflower from Blackbird Damage. In *Proceedings of the Vertebrate Pest Conference 13*. 1988, pp. 248–253. Available online: <https://agris.fao.org/agris-search/search.do?recordID=US8924811> (accessed on 25 December 2022).
82. Clark, L. Dermal Contact Repellents for Starlings: Foot Exposure to Natural Plant Products. *J. Wildl. Manag.* **1997**, *61*, 1352. [CrossRef]
83. White, T.M.; Weintraub, R. *A Technique for Reduction and Control of Herring Gulls at a Sanitary Landfill*; Waste Age, University of California: Davis, CA, USA, 1983; pp. 66–67.
84. Brooks, J.E.; Hussain, I. *Chemicals for Bird Control*; PARC: Islamabad, Pakistan, 1990.
85. Caldara, J.D. The Birds as a Menace to Flight Safety. In *Proceedings of the World Conference on Bird Hazards to Aircraft*, Kingston, ON, Canada, 2–5 September 1970.
86. Wooten, R.C., Jr.; Meyer, G.E.; Sobieralski, R.J. *Gulls and USAF Aircraft Hazards*; National Technical Information Service United States Department of Commerce: Alexandria, VA, USA, 1973. Available online: <https://nimby.ca/PDFs/TP13029B.pdf> (accessed on 25 December 2022).
87. Seaman, E.A. U.S. Air Force Problems in Bird/Aircraft Strikes. In *Proceedings of the World Conference on Bird Hazards*; National Research Council Canada: Ottawa, ON, Canada, 1970; pp. 87–90.
88. Mason, J.R.; Clark, L.; Shah, P.S. Ortho-Aminoacetophenone Repellency to Birds: Similarities to Methyl Anthranilate. *J. Wildl. Manag.* **1991**, *55*, 334. [CrossRef]
89. Cummings, J.L.; Otis, D.L.; Davis, J.E. Dimethyl and Methyl Anthranilate and Methiocarb Deter Feeding in Captive Canada Geese and Mallards. *J. Wildl. Manag.* **1992**, *56*, 349. [CrossRef]
90. Belant, J.L.; Gabrey, S.W.; Dolbeer, R.A.; Seamans, T.W. Methyl Anthranilate Formulations Repel Gulls and Mallards from Water. *Crop Prot.* **1995**, *14*, 171–175. [CrossRef]
91. Belant, J.L.; Seamans, T.W.; Tyson, L.A.; Ickes, S.K. Repellency of Methyl Anthranilate to Pre-Exposed and Naive Canada Geese. *J. Wildl. Manag.* **1996**, *60*, 923. [CrossRef]
92. Dolbeer, R.A.; Belant, J.L.; Clark, L. Methyl Anthranilate Formulations to Repel Birds from Water at Airports and Food at Landfills. In *Proceedings of the Great Plains Wildlife Damage Control Conference 11*. 1993, pp. 42–53. Available online: <https://digitalcommons.unl.edu/cgi/viewcontent.cgi?article=1328&context=gpwdcwp> (accessed on 25 December 2022).
93. Mott, D.F. *Control of Wading Bird Predation at Fish-Rearing Facilities*; National Audubon Society: New York, NY, USA, 1978; pp. 131–132.
94. Meyer, J. *Fish Farmer* 4; 1981; pp. 23–26. Available online: <https://www.legislation.gov.uk/ukxi/1981/1653/contents/made> (accessed on 25 December 2022).
95. Ueckermann, E.; Spittler, H.; Graumann, F. Technische Maßnahmen Zur Abwehr Des Graureihers(Ardea Cinerea) von Fischteichen Und Fischzuchtanlagen. *Z. Jagdwiss.* **1981**, *27*, 271–282. [CrossRef]
96. McAtee, W.L.; Piper, S.E. *Excluding Birds from Reservoirs and Fishponds*; U.S. Govt. Print. Off: Washington, DC, USA, 1936; Volume 120.
97. Pochop, P.A.; Johnson, R.J.; Agüero, D.A.; Eskridge, K.M. The Status of Lines in Bird Damage Control—A Review. In *Proceedings of the Vertebrate Pest Conference 14*; 1990; pp. 317–324. Available online: <https://core.ac.uk/download/pdf/188129715.pdf> (accessed on 25 December 2022).
98. Wright, E.N. Modification of the Habitat as a Means of Bird Control. In *The Problems of Birds As Pests*; Murton, R.K., Wright, E.N., Eds.; Elsevier: London, UK, 1968; pp. 97–105.
99. Dekker, A.; Van der Zee, F.F. Birds and Grassland on Airports. In *Proceedings of the International Bird Strike Committee Proceedings and Papers 23*, London, UK, 13–17 May 1996; pp. 291–305.
100. Potter, C. Birds and Bird Control at Two Ontario Airports (Ottawa and North Bay Airport). In *Proceedings of the Appendix 9, Minutes of the 25th Meeting of Bird Strike Committee*, Toronto, ON, Canada, November 1996; Available online: <https://www.jstor.org/stable/44517477> (accessed on 25 December 2022).
101. Demarchi, M.W.; Searing, G.F. *Experimental Control of Earthworms with Terraclor at Vancouver International Airport*; LGL Limited for Aerodrome Safety Branch, Transport Canada: Vancouver, BC, Canada, 1997.
102. Patton, S.R. Abundance of Gulls at Tampa Bay Landfills. *Wilson Bull.* **1988**, *100*, 431–442. Available online: <https://sora.unm.edu/sites/default/files/journals/wilson/v100n03/p0431-p0442.pdf> (accessed on 25 December 2022).
103. Shake, B. Orchard Bird Control with Decoy Traps. In *Proceedings of the Bird Control Seminar 4*. 1968, pp. 115–118. Available online: <https://digitalcommons.unl.edu/icwdmbirdcontrol/169/> (accessed on 25 December 2022).

104. Hardman, J.A. Bird Damage to Sugar Beet. *Ann. Appl. Biol.* **1974**, *76*, 337–341. [[CrossRef](#)]
105. Draulans, D. The Effectiveness of Attempts to Reduce Predation by Fish-Eating Birds: A Review. *Biol. Conserv.* **1987**, *41*, 219–232. [[CrossRef](#)]
106. Beg, M.A. General Principles of Vertebrate Pest Management. In *Proceedings of the Pakistan Agriculture Research Council*; Brooks, J.E., Ahmad, E., Hussain, I., Munir, S., Khan, A., Eds.; PARC: Islamabad, Pakistan, 1990.
107. Heighway, D.G. Falconry in the Royal Navy. In *Proceedings of the World Conference on Bird Hazards National Research Council Canada*; Kuhring, M.S., Ed.; Cambridge University Press: Cambridge, UK, 1970.
108. Harrison, M.J. Municipality of Anchorage Sanitary Landfill Bird Hazard Analysis and Mitigation; Washington, DC, USA, 1986.
109. Harke, D. Wetting Agents and Their Role in Blackbird Damage Control. In *Proceedings of the Bird Control Seminar 4*; National Research Council Canada: Ottawa, ON, Canada, 1968; pp. 104–108.
110. Smith, R.N. The Use of Detergent Spraying in Bird Control. In *Proceedings of the Bird Control Seminar 5*; National Research Council Canada: Ottawa, ON, Canada, 1970; pp. 138–140.
111. Lustick, S.I. Wetting as a Means of Bird Control. In *Proceedings of the Bird Control Seminar 7*; National Research Council Canada: Ottawa, ON, Canada, 1976; pp. 41–47.
112. Glahn, J.F.; Stickley, A.R., Jr.; Heisterberg, J.F.; Mott, D.F. Impact of Roost Control on Local Urban and Agricultural Blackbird Problems. *Wildl. Soc. Bull.* **1991**, *7*, 511–522.
113. Dolbeer, R.A.; Mott, D.F.; Belant, J.L. Blackbirds and Starlings Killed at Winter Roosts. In *Proceedings of the Eastern Wildlife Damage Management Conference 7*; National Research Council Canada: Ottawa, ON, Canada, 1997; pp. 77–86.
114. Mikx, F.H.M. Goshawks at Leeuwarden Airbase. In *Proceedings of the World Conference on Bird Hazards*; Kuhring, M.S., Ed.; National Research Council Canada: Ottawa, ON, Canada, 1970; pp. 203–205.
115. Hahn, E. Falconry and Bird Control of a Military Airfield and a Waste Disposal Site; Vogel und Luftverkehr Bd: 1996. Available online: <http://79.170.44.121/falconryheritage.org/uploads/itemUploads/3314/IBSC23%20WP37.pdf> (accessed on 20 December 2022).
116. Blokpoel, H.; Tessier, G.D. Control of Ring-Billed Gull Colonies at Urban and Industrial Sites in Southern Ontario, Canada. In *Proceedings of the 3rd Eastern Wildlife Damage Control Conference*, Gulf Shores, AL, USA, October 1978; Available online: <https://digitalcommons.unl.edu/cgi/viewcontent.cgi?article=1001&context=ewdcc3> (accessed on 20 December 2022).
117. Kenward, R.E. The Influence of Human and Goshawk *Accipiter Gentilis* Activity on Wood-Pigeons *Columba Palumbus* at Brassica Feeding Sites. *Ann. Appl. Biol.* **1978**, *89*, 277–286. [[CrossRef](#)]
118. Risley, C.J. *Bird Observations and Bird Control Measures at a Sanitary Landfill Site near Canadian Forces Base Trenton, Ontario*; Canadian Wildlife Service: Ottawa, ON, Canada, 1983.
119. Wright, E.N. *A Review of Bird Scaring Methods Used on British Airfields*; Le Probleme des Oiseaux sur les Aerodromes; Busnel, R., Giban, J., Eds.; Institut National de la Recherche Agronomique: Paris, France, 1965; pp. 10–22.
120. Blokpoel, H. *Gull Problems in Ontario*; Canadian Wildlife Service: Ottawa, ON, Canada, 1980.
121. Sugden, L.G. *Waterfowl Damage to Canadian Grain: Current Problem and Research Needs*; Canada Wildlife Service Occasional Paper No. 24; Canada Wildlife Service: Ottawa, ON, Canada, 1976.
122. Moore, F.R. Influence of Solar and Geomagnetic Stimuli on the Migratory Orientation of Herring Gull Chicks. *Auk* **1975**, *92*, 655–664. [[CrossRef](#)]
123. Southern, W.E. The Effects of Superimposed Magnetic Fields on Gull Orientation. *Wilson Bull.* **1974**, *86*, 256–271.
124. Southern, W.E. *Orientation Responses of Ring-Billed Gull Chicks: A Re-Evaluation*; Schmidt-Koenig, K., Keeton, W.T., Eds.; Springer: New York, NY, USA, 1978; pp. 311–317.
125. Wiltschko, R.; Nohr, D.; Wiltschko, W. Pigeons with a Deficient Sun Compass Use the Magnetic Compass. *Science* **1981**, *214*, 343–345. [[CrossRef](#)]
126. Belant, J.L.; Ickes, S.K. Mylar Flags as Gull Deterrents. In *Proceedings of the Great Plains Wildlife Damage Control Conference 13*, 1997. Available online: <https://digitalcommons.unl.edu/cgi/viewcontent.cgi?article=1358&context=gpwdcwp> (accessed on 20 December 2022).
127. King, N.W.; Justesen, D.R.; Clarke, R.L. Behavioral Sensitivity to Microwave Irradiation. *Science* **1971**, *172*, 398–401. [[CrossRef](#)] [[PubMed](#)]
128. Frey, A.H.; Messenger, R. Human Perception of Illumination with Pulsed Ultrahigh-Frequency Electromagnetic Energy. *Science* **1973**, *181*, 356–358. [[CrossRef](#)] [[PubMed](#)]
129. Byman, D.; Wasserman, F.E.; Schlinger, B.A.; Battista, S.P.; Kunz, T.H. Thermoregulation of Budgerigars Exposed to Microwaves (2.45 GHz, CW) during Flight. *Physiol. Zool.* **1985**, *58*, 91–104. [[CrossRef](#)]
130. Tanner, J.A. The Effects of Microwave Radiation on Birds: Some Observations and Experiments. In *Proceedings of the National Research Council Canada Associate Committee on Bird Hazards to Aircraft*, Ottawa, ON, USA, 1965. Available online: https://canadianbirdstrike.ca/wp-content/uploads/2018/02/Blokpoel_1976-1.pdf (accessed on 20 December 2022).
131. Tanner, J.A.; Davie, S.J.; Romero-Sierra, C.; Villa, F. Microwaves—A Potential Solution to the Bird Hazard Problem in Aviation. In *Proceedings of the World Conference on Bird Hazards to Aircraft*, Kingston, ON, USA, 2–5 September 1969; pp. 215–221.
132. Poor, H.H. Birds and Radar. *Auk* **1946**, *63*, 315–318.
133. Drost, R. Zugvögel Perzipieren Ultrakurzwellen. *Vogelwarte* **1949**, *1949*, 57–59.
134. Knorr, O.A. The Effect of Radar on Birds. *Wilson Bull.* **1954**, *66*, 264.
135. Hild, J. Beeinflussung Des Kranichzuges Durch Elektromagnetische Strahlung? *Wetter Und Leben* **1971**, *23*, 45–52.

136. Wagner, G. Untersuchungen Über Das Orientierungsverhalten von Brieftauben Unter RADAR-Bestrahlung. *Rev. Suisse De Zool.* **1972**, *79*, 229–244.
137. Lustick, S.I. Physical Techniques for Controlling Birds to Reduce Aircraft Strike Hazards (Effects of Laser Light on Bird Behavior and Physiology). 1972. Available online: <https://apps.dtic.mil/sti/citations/AD0754269> (accessed on 20 December 2022).
138. Seubert, J.L. *Biological Studies of the Problems of Bird Hazard to Aircraft*; Institut National de la Recherche Agronomique: Paris, France, 1965.
139. Mossler, K. Laser and Symbolic Light on Birds in Order to Prevent Bird/Aircraft Collisions. In Proceedings of the Bird Strike Committee Europe 14, The Hague, The Netherlands, 22–26 October 1980.

Disclaimer/Publisher’s Note: The statements, opinions and data contained in all publications are solely those of the individual author(s) and contributor(s) and not of MDPI and/or the editor(s). MDPI and/or the editor(s) disclaim responsibility for any injury to people or property resulting from any ideas, methods, instructions or products referred to in the content.